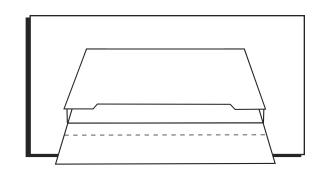
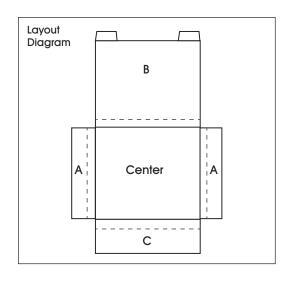
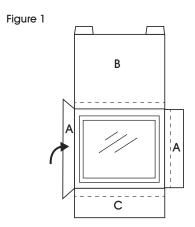


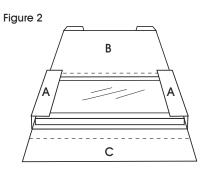
1-800-295-5510 uline.com



## **ASSEMBLY**







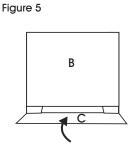
A A

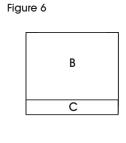
С

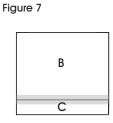
Figure 3

B C

Figure 4







- 1. Place product in center of mailer. (See Figure 1)
- 2. Fold A panels over product. (See Figures 1-2)
- 3. Fold B panel over A panels. (See Figures 3-4)
- 4. Fold C panel over B panel. (See Figures 5-6)
- 5. Seal B and C panels closed with tape. (See Figure 7)